370la Lace Skirt



Suggested yarn:

• Pierrot Yarns Graceful Linen [100% linen; 828 yds/757m per 3.5 oz./100g cone; color #07 olive green, 3 cones [215g]

Tools/Notions:

• 1.50mm (US steel hook 8) and 1.75mm (US steel hook 4) crochet hooks or sizes necessary to achieve gauge

Finished measurements:

- waist 96cm/37.8"
- length 63.5cm/25.0"

Gauge (10cm/4" square):

• No gauge information is provided in the original pattern. Use hook sizes necessary to achieve the desired measurements.

Gauge may vary according to individual crochet style. Change hook size if necessary to achieve gauge. Alternatively, rework pattern with your own gauge measurements.

Summary

Body of skirt: Work magic ring to begin, then crochet motifs A and B in the round according to charts and schematics. Starting from the second motif, join motifs together as you go with slip stitch on the final round (see charts).

Drawstring: Crochet according to chart.

Finishing: Crochet edging around hem and waist, respectively. Thread drawstring through waistband as shown in chart for edging B.

Abbreviations:

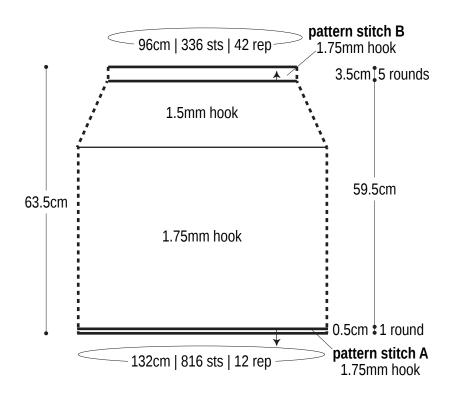
ch = chain

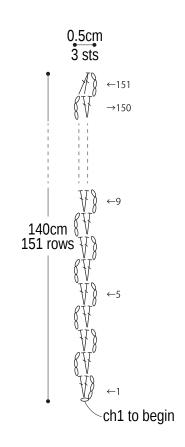
m = magic ring/circle

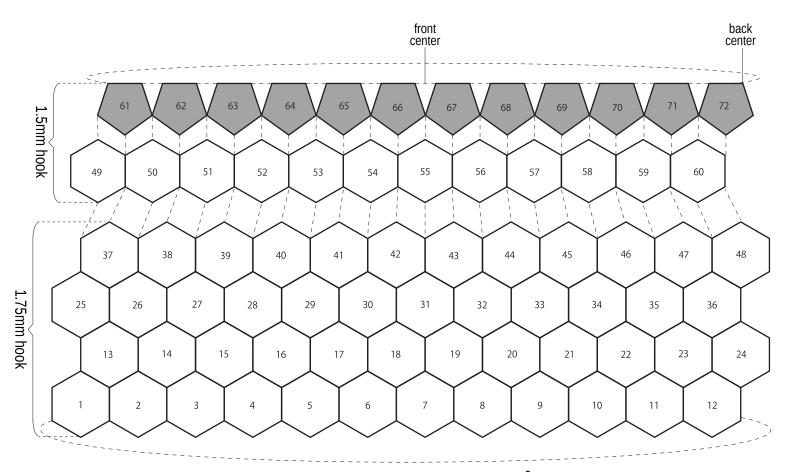
rep = pattern repeat(s)

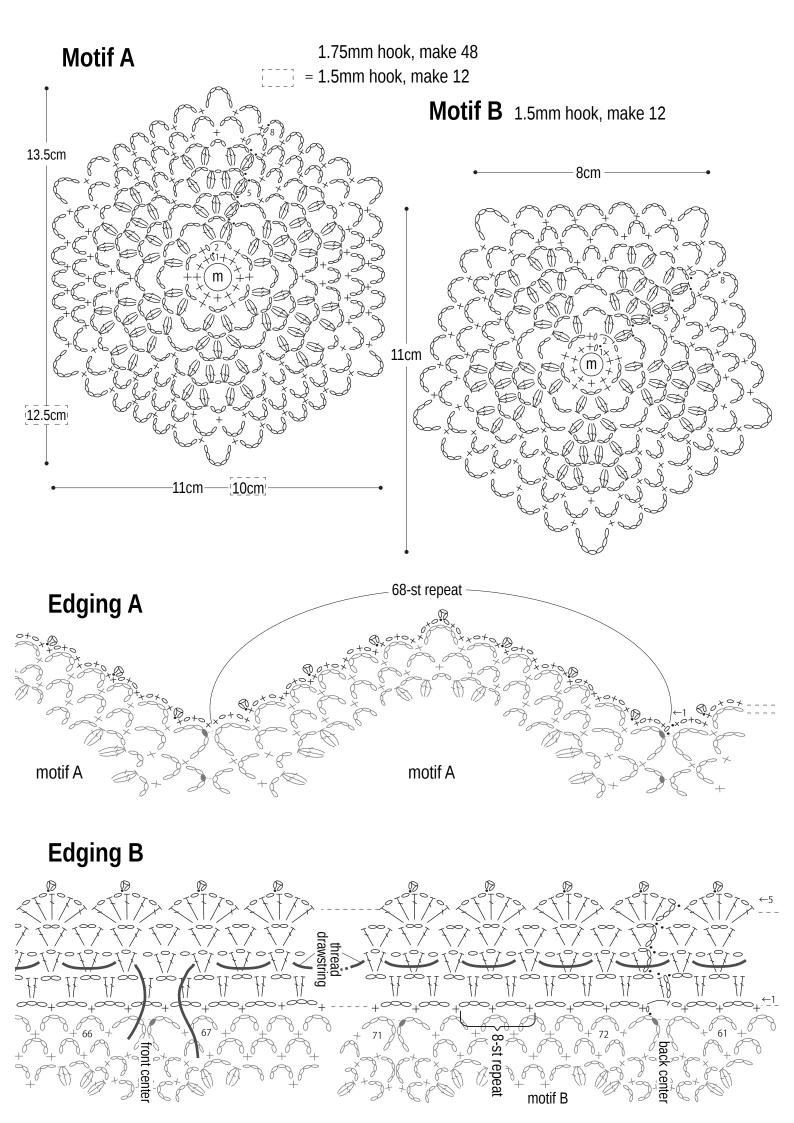
Skirt schematic

Drawstring









How to join motifs