315dbag Drawstring Bag



Suggested yarn:

- Pierrot Yarns Orgabits One [10% organic cotton, 90% conventional cotton; 142 yds/130m per 1.41 oz./40g skein];
 - color #04 powder blue, 2 skeins [80g]
 - color #05 lavender, 1 skein [40g]

Tools/Notions:

- 2.5mm (approx. US B or C) crochet hook or size necessary to achieve gauge
- 2 pieces of lace ribbon, each 7mm/0.28" wide by 75cm/29.53" long
- 2 swivel hooks (38mm/1.50" long)

Finished measurements:

• Please see schematics.

Gauge (10cm/4" square):

- pattern stitch: 22.5 sts and 17 rounds
- single crochet (US): 22 sts and 26 rounds

Gauge may vary according to individual crochet style. Change hook size if necessary to achieve gauge. Alternatively, rework pattern with your own gauge measurements.

Summary

Bottom: Work magic ring to begin, then work sc in the round according to chart & schematic.

Sides: Continuing from bottom, work sides in pattern stitch and sc in the round according to chart & schematic.

Finishing: Crochet handle, then seam each end to bag on wrong side using woven seam per finishing schematic. Thread lace ribbon through sides of bag as shown. Fasten each end of the shoulder strap to a swivel hook, then clip hooks to bag as shown in finishing schematics.

Abbreviations:

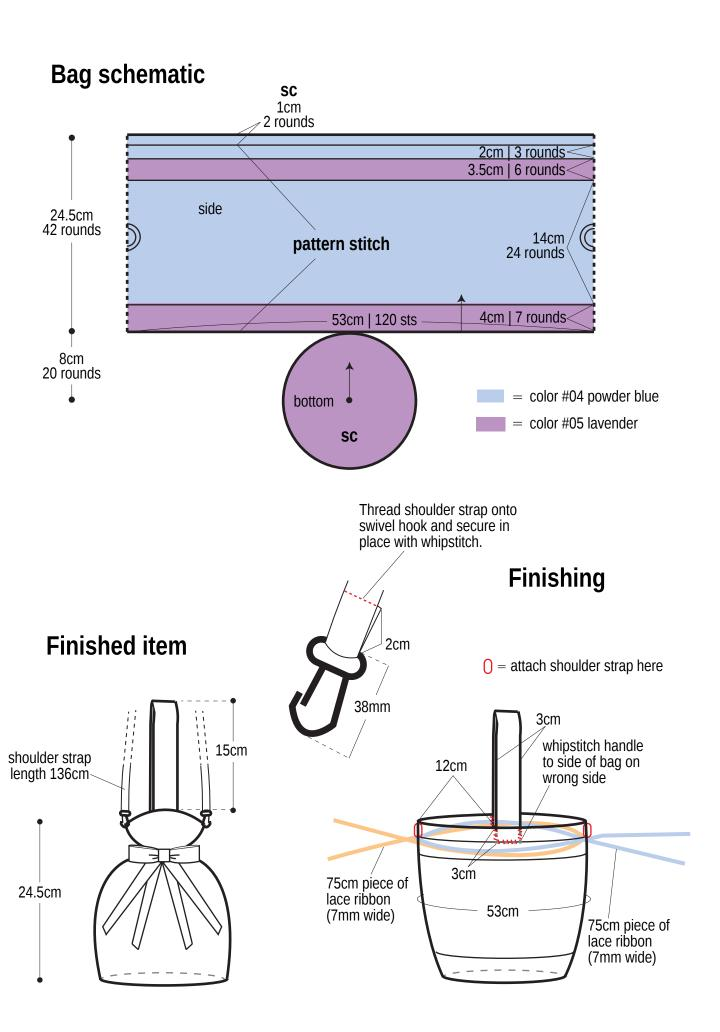
ch = chain

dc = double crochet (US)

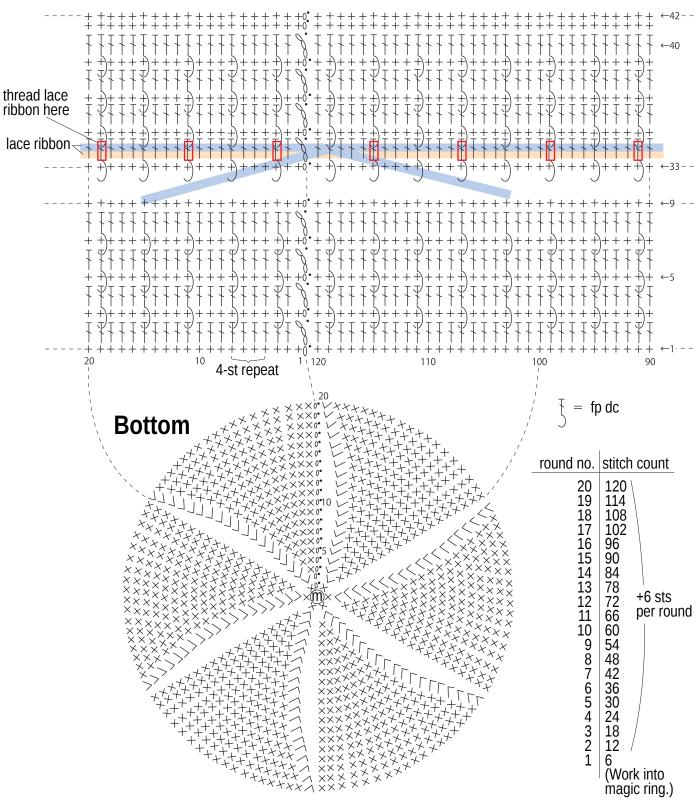
fp = front post

m = magic ring/circle

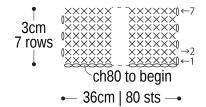
sc = single crochet (US)



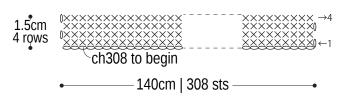




Handle color #04



Shoulder strap color #04



※Attach each end of shoulder strap to a swivel hook.