218ss-08 La Puree Frilly Vest (Girls)



Suggested yarn:

- Pierrot Yarns La Puree [100% cotton; 197 yds/180m per 1.76 oz./50g cone];
 - color #018 Blue Opal, 1 cone [20g]
 - color #089 Light Orange, 3 cones [105g]
 - color #100RU Clear White, 3 cones [125g]

Tools/Notions:

• 2.3mm (approx. US B), 2.5mm (approx. US B or C), and 3.5mm (US E) crochet hooks or sizes necessary to achieve gauge

Finished measurements:

- chest 72cm/28.35"
- cross back width 29.5cm/11.61"
- back length 38.5cm/15.16"

Gauge (10cm/4" square):

- pattern stitch (with 2.5mm hook): 29 sts and 13.5 rows
- pattern stitch (with 2.3mm hook): 30 sts and 14 rows

Gauge may vary according to individual crochet style. Change hook size if necessary to achieve gauge. Alternatively, rework pattern with your own gauge measurements.

Summary

*Note 1: Like all Japanese patterns, stitch counts given here for foundation chains do not include any chain sts needed for turning posts.

*Note 2: Entire garment worked with 2 strands of yarn held together. Refer to chart for color key.

Body: Work foundation chain to begin, then work in pattern stitch. Change hook size and yarn color where indicated in chart.

Finishing: Seam shoulders with chain seam (alternating chain st and slip st as needed to maintain pattern). Work edging A around collar. Work edging B around armhole and hem.

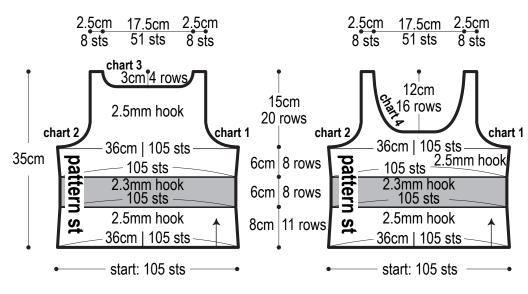
Abbreviations:

ch = chain sc = single crochet (US)

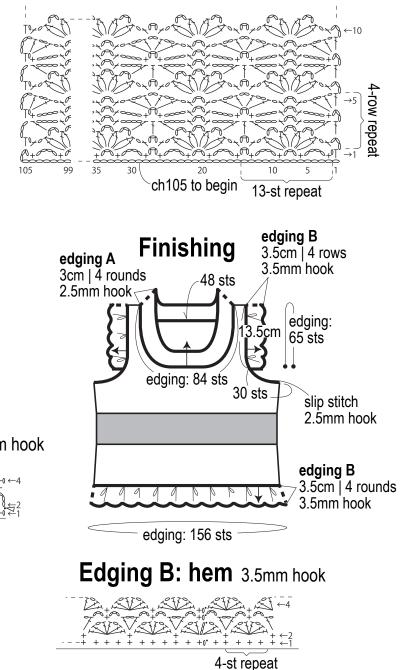
© 2018 Pierrot Yarns (Gosyo Co., Ltd.). Translation by LinguaForge, LLC. All rights reserved.

Back

Front

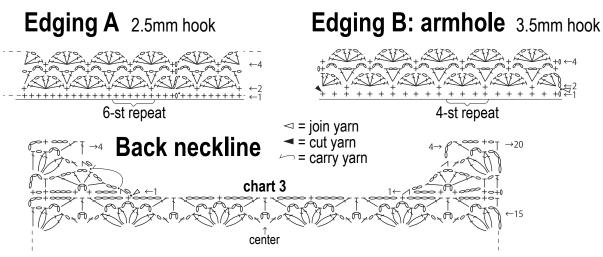


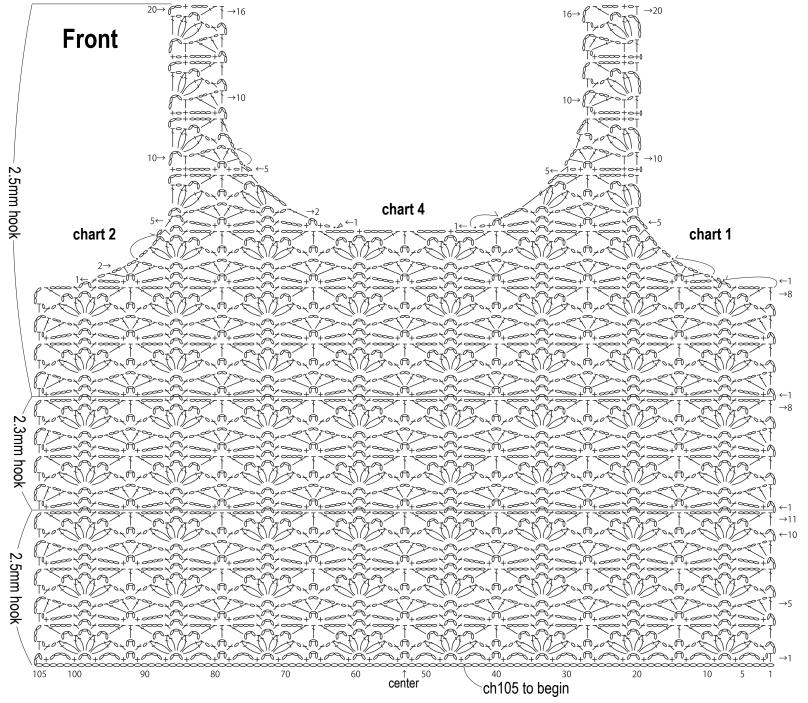
Pattern stitch



Color key *Use 2 strands of yarn held together throughout garment.

body = color #089 light orange & color #100RU clear white = color #018 blue opal & color #100RU clear white neckline | armhole | hem = color #089 light orange & color #100RU clear white





2.5mm hook: color #089 light orange & color #100RU clear white 2.3mm hook: color #018 blue opal & color #100RU clear white