218ss-12 Tribal Clutch



a



Suggested yarn:

- Pierrot Yarns MIEL [100% jute (cellulose); 120 yds/110m per 3.88 oz./110g skein];
 - version A:

- version B:
- color #05 Cork, 1 skein [50g]

• color #01 Lapin, 1 skein [70g]

color #12 Noir, 1 skein [55g]

- color #12 Noir, 1 skein [90g]
- version B: Pierrot Yarns Le Cotton #50 [100% cotton; 282 yds/258m per 0.88 oz./25g skein];
 - color #04 Grayish Beige, 1 skein [5g]
 - color #19 Black, 1 skein [15g]

Tools/Notions:

- 2.3mm (approx. US B) and 3.5mm (US E) crochet hooks or sizes necessary to achieve gauge
- version A only: 1 duffle button
- version A only: 15cm/5.91" length of suede cord
- version B only: 1 zipper (30cm/11.81" long)

Finished measurements:

version A:

version B:

bag depth 15cm/5.91"

- bag depth 19cm/7.48"
- opening circumference 49cm/19.29"
- opening circumference 64cm/25.20"

Gauge (10cm/4" square):

• single crochet (US): 16 sts and 14 rounds

Gauge may vary according to individual crochet style. Change hook size if necessary to achieve gauge. Alternatively, rework pattern with your own gauge measurements.

Summary

*Note: Like all Japanese patterns, stitch counts given here for foundation chains do not include any chain sts needed for turning posts.

Version A: Work foundation chain of 30 sts to begin. Work bottom in sc in the round. Continuing from bottom, work first round of sides in sc tbl, then continue in pattern stitch (tapestry crochet) in the round. Work sc around mouth of bag, then slip st. Fasten button and cord to bag.

Version B: Work foundation chain of 42 sts to begin. Work bottom in sc in the round. Continuing from bottom, work first round of sides in sc tbl, then continue in pattern stitch (tapestry crochet) in the round. For fringe, work foundation chain of 160 sts to begin. Work sc and loop sc in the round. When finished, cut center of loops with scissors. Work slip st around mouth of bag. Seam fringe to body of bag with whipstitch. Seam zipper in place with half blindstitch.

Abbreviations:

ch = chain sc = single crochet (US) tbl = through back loop only

= version A

If only one set of numbers is provided, it refers to both versions.

Body of bag (both versions)

3.5mm hook

1cm 1 round

2cm 3 rounds

2cm 3 rounds

side

18cm
26 rounds

13cm
19 rounds

54cm | 102 sts | 49cm | 78 sts |

pattern st

sc tbl

102 sts | 78 sts |

SC

ch42 ch30

30cm 24cm

Version B: fringe 2.3mm hook

Le Cotton color #04 Grayish Beige, 1 strand color #19 black, 3 strands

4 strands total

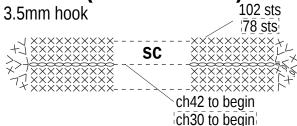
★Work only loop st from back side.

7cm

 \bowtie = sc loop stitch

Cut center of loops.

Bottom (both versions)





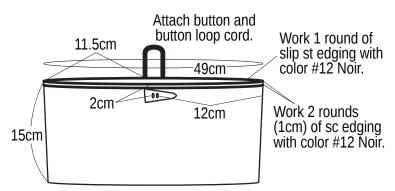


*To view on computer, search on the Pierrot Yarns website or YouTube channel instead.

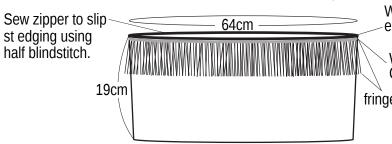
SEARCH

Version A: finishing

bottom



Version B: finishing



Work 1 round of slip st edging with color #12 Noir.

Whipstitch with Le Cotton color #19.

fringe: 7cm

Version B: sides

□ = color #05 cork □ = color #12 noir

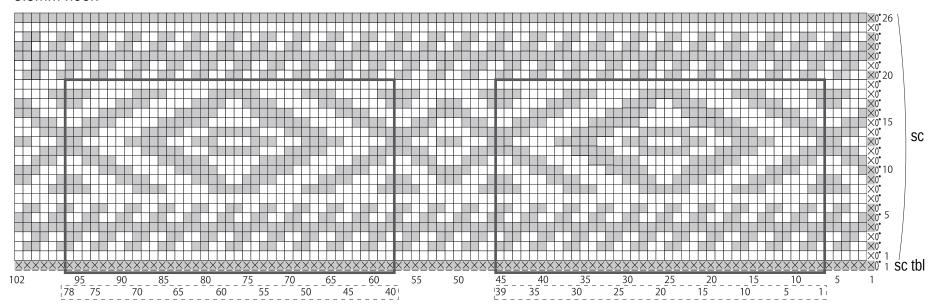
Version A

Version B

□ = color #01 lapin
□ = color #12 noir

= version A sides

3.5mm hook



Use QR code on smartphone to view a video tutorial about how to work tapestry stitch (stranded sc).



*To view on computer, search on the Pierrot Yarns website or YouTube channel instead.

