216ss-15 Flare Skirt



Suggested yarn:

• Pierrot Yarns Brise [69% rayon, 20% ramie, 11% polyester; 98 yds/90m per 1.06 oz./30g skein]; color #06 green blue, 4 skeins [120g]

Tools/Notions:

- 3.0mm (US 3) and 3.3mm (approx. US 4) knitting needles or sizes necessary to achieve gauge
- cable needle
- · elastic thread to carry along with waistband

Finished measurements:

- waist 48cm/18.90"
- skirt length 32.5cm/12.80"

Gauge (10cm/4" square):

• pattern stitch: 25 sts and 37 rows

Gauge may vary according to individual knitting style. Change needle size if necessary to achieve gauge. Alternatively, rework pattern with your own gauge measurements.

Summary

*Note: Carry elastic thread along with yarn where indicated. Stretch it slightly as you knit with it.

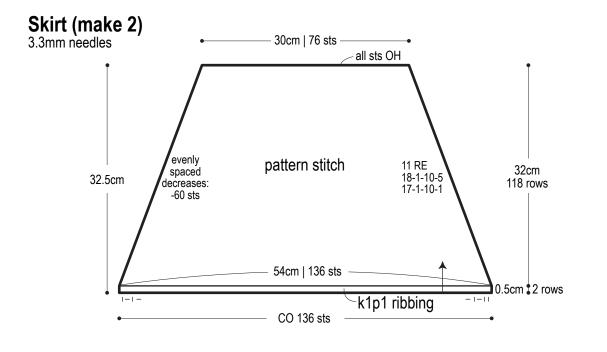
Skirt (make 2): Cast on with long-tail cast-on method. Work k1p1 ribbing, then continue in pattern stitch. Work evently spaced decreases across width of pattern stitch section (see schematic for details). When finished, place all stitches on a stitch holder (do not bind off). After making second skirt piece, seam the two pieces together at the sides using mattress stitch with wrong sides facing each other.

Waistband: Return live stitches to needles. Work k1p1 ribbing in the round. Work rounds 1-14 with elastic thread carried along with main yarn. Work remaining 16 rounds, then bind off in pattern.

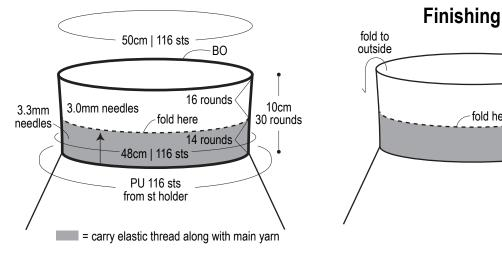
Finishing: Fold waistband in half towards the outside.


Abbreviations:

BO = bind off CO = cast on OH = on hold (that is, place on stitch holder) PU = pick up RE = row(s) even #-#-#-# = rows-stitches-places-times [for evenly spaced decreases across entire span of item]. For example, 1-2-3-4 means "every 1 row, decrease 2 stitches in each of 3 places across the row; do this 4 times total."



Waistband: k1p1 ribbing





16 rounds

14 rounds

fold here

Skirt 3.3mm needles	- 27 sts × 5 repeats	= knit
		$\rightarrow 118$
		→ → → → → → → → → → → → → →
		<u> </u>
		<u> </u>
		→ → → → 40
		= <u></u>
		<u> </u>
		<u> </u>
	20 10	- $ -$

Skirt 3.3mm needles