# 216ss-13 Star Tee



# Suggested yarn:

- Pierrot Yarns Cotton Neat S [100% cotton; 104 yds/95m per 1.41 oz./40g skein];
  - color #09 navy, 4 skeins [160g]
  - color #18 mint green, 1 skein [5g]
  - color #23 carrot orange, 1 skein [4g]

#### **Tools/Notions:**

 3.6mm (approx. US 5) and 3.9mm (approx. US 6) knitting needles or sizes necessary to achieve gauge

### Finished measurements:

- chest 66cm/25.98"
- cross back width 26cm/10.24"
- back length 43.5cm/17.13"
- sleeve length 15cm/5.91"

#### Gauge (10cm/4" square):

- · stockinette stitch: 21 sts and 28 rows
- intarsia pattern stitch: 21 sts and 31 rows
- pattern stitch: 19 sts and 31 rows
- k1p1 ribbing: 24 sts and 31 rows

Gauge may vary according to individual knitting style. Change needle size if necessary to achieve gauge. Alternatively, rework pattern with your own gauge measurements.

## Summary

**Back:** Cast on with long-tail cast-on method. Work in k1p1 ribbing. Continue in pattern stitch, decreasing as indicated. Shape sides by working decreases and edges; shape armscye and neckline by binding off stitches and by working decreases at edges.

.....

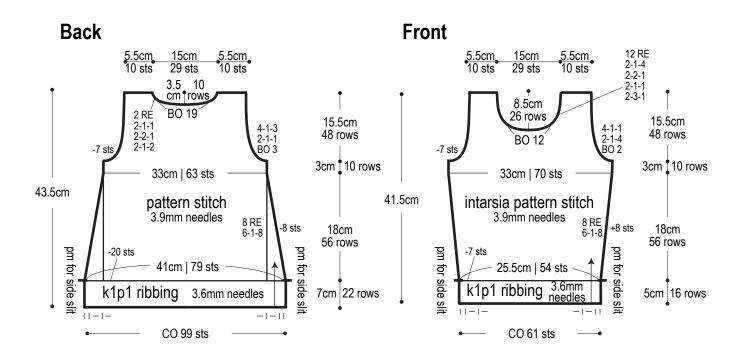
**Front:** Cast on with long-tail cast-on method. Work in k1p1 ribbing. Continue in intarsia pattern stitch. Shape sides by working lifted increases 1 stitch in from the edges.

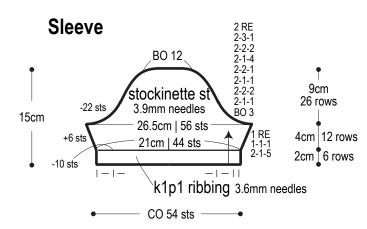
Sleeve (make 2): Cast on with long-tail cast-on method. Work in k1p1 ribbing. Continue in stockinette stitch. Shape sleeve edges with lifted increases. Shape sleeve cap by binding off stitches and working decreases at edges as indicated.

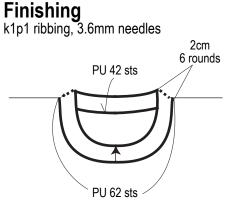
**Finishing:** Seam shoulders with crochet slip stitch seam. Seam sides with mattress stitch, leaving marked sections unseamed to form a side slit. Pick up stitches around cuff; work edging in k1p1 ribbing in the round. Bind off in pattern. Seam sleeves to body with crochet slip stitch seam.

#### Abbreviations:

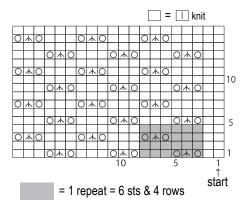
BO = bind off CO = cast on k = knit stitch p = purl stitch pm = place marker PU = pick up RE = row(s) even #-#-# = rows-stitches-times







Pattern stitch 3.9mm needles



= color #18 mint green
= color #23 carrot orange

 $\div Unless otherwise indicated, use color #08 navy everywhere else.$ 

