25-5 Drop-stitch Sweater



Mens



Ladies



Suggested yarn:

- Pierrot Yarns Abbey [100% wool; 59 yds/54m per 1.41 oz./40g skein];
 - kids' version: color #95 off-white, 2 skeins [60g]
 - ladies' version: color #98 rainbow, 2 skeins [80g]
 - men's version: color #91 khaki, 2 skeins [80g]

Tools/Notions:

• 5.7mm (approx. US 9) and 6.0mm (US 10) knitting needles or sizes necessary to achieve gauge

Finished measurements:

- kids' version:
 - head circumference 44cm/17.32"
 - depth 18cm/7.09"

- · ladies' and men's versions:
 - head circumference 51.5cm/20.28"
 - depth 23cm/9.06"

Gauge (10cm/4" square):

seed stitch: 14 sts and 26 rows

Gauge may vary according to individual knitting style. Change needle size if necessary to achieve gauge. Alternatively, rework pattern with your own gauge measurements.

Summary

Body of hat: Cast on with long-tail cast-on method. Work flat in k1p1 ribbing and then in seed stitch. Refer to schematic and chart for shaping of top.

Finishing: Finish top of hat by cutting yarn. Thread this tail through all remaining stitches and cinch top shut. Seam side of hat with mattress stitch.

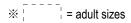
Abbreviations:

CO = cast on

k = knit stitch

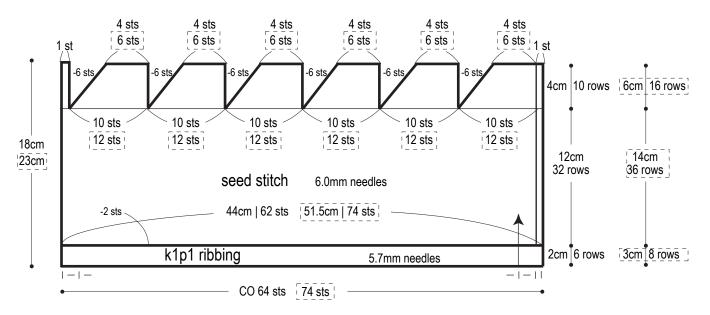
RE = row(s) even

#-#-# = rows-stitches-times

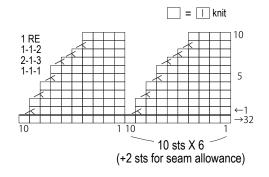


Hat schematic

Where only one set of numbers is provided, it refers to all sizes.



Top decreases: kids' version



Top decreases: adult versions

