# **Asymmetry Motif Vest**



## Suggested yarn:

Pierrot Yarns Giza 45 Cotton [100% cotton; 109 yds/100m per 1.41 oz./40g skein]; color #09 dark olive, 3 skeins [95g]

#### **Tools/Notions:**

• 2.3mm (approx. US B) crochet hook or size necessary to achieve gauge

### Finished measurements:

• bust 88cm/34.65"

## Gauge (10cm/4" square):

- motif A: 10cm/3.94" diameter
- motif B: 8cm/3.15" diameter
- motif C: 6.5cm/2.56" diameter

Gauge may vary according to individual crochet style. Change hook size if necessary to achieve gauge. Alternatively, rework pattern with your own gauge measurements.

## **Summary**

**Body:** Crochet motifs A, B, and C according to charts, joining them together on final round. Motif B is the same as motif A for the first 3 rounds and the same as motif C for the first 2 rounds.

Finishing: Work edging only at neckline and portion of back indicated on schematic.

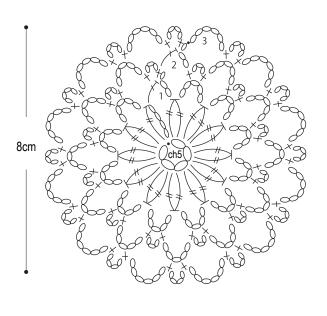
### Abbreviations:

ch = chain

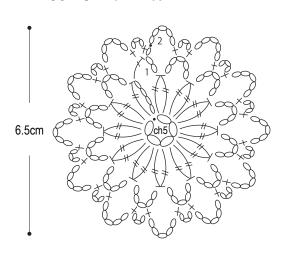
Motif A 2.3mm hook

10cm Och5

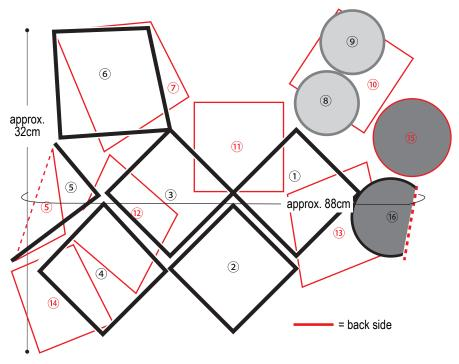
Motif B 2.3mm hook

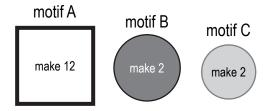


Motif C 2.3mm hook



## Finishing sequence





Edging & method for joining motifs

