Enchantée Bolero



Suggested yarn:

- Keito-Zakka Stores Enchantée [80% cotton, 20% merino wool; 131 yds./120m per 1.41 oz./40g skein];
 - color #01 off-white, 2 skeins [60g]
 - color #04 mint green, 1 skein [30g]

Tools/Notions:

• 3.0mm (approx. US C or D) crochet hook or size necessary to achieve gauge

Finished measurements:

- · chest 58.5cm/23.03"
- · cross back width 22.5cm/8.86"
- back length 22cm/8.66"
- sleeve length 18cm/7.09"

Gauge (10cm/4" square):

• pattern stitch: 23.5 sts and 13 rows

Gauge may vary according to individual crochet style. Change hook size if necessary to achieve gauge. Alternatively, rework pattern with your own gauge measurements.

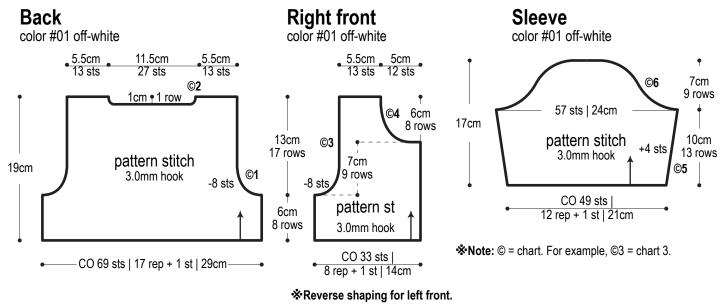
Summary

Body & sleeves: Work foundation chain to begin, then work in pattern stitch. Reverse shaping of right front for left front.

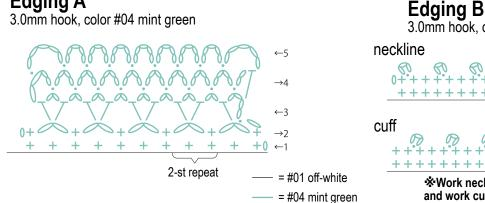
Finishing: Seam shoulders with slip stitch seam. Seam sides and sleeve undersides with slip stitch. Seam sleeves to body with slip stitch. Working edging A along front edges and bottom hem. Work edging B along neckline. Work edging B in the round at cuffs. Crochet 2 cords and make 2 pompoms, then fasten one pompom to end of each cord. Seam other end of cord to bolero where indicated.

Abbreviations:

ch = chain hdc = half double crochet (US) m = magic ring / magic circle rep = pattern repeat(s)







3.0mm hook, color #04 mint green 3-st repeat ★Work neckline edging in rows, and work cuff edging in the round.

ch33 to begin

©4

Back 3.0mm hook, color #01 off-white

ch69 to begin

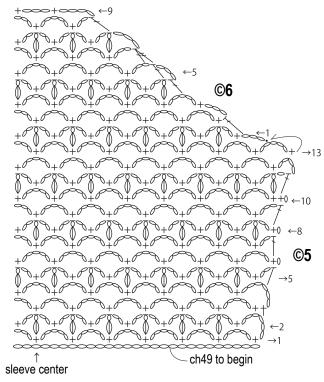
back center

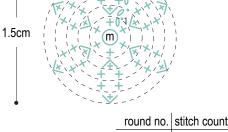
Right front 3.0mm hook, color #01 off-white ⇒ = carry yarn = hdc bobble stitch ©1 ©3

= 4 sts & 6 rows (1 repeat)

Sleeve 3.0mm hook, color #01 off-white

Pompom (make 2) 3.0mm hook, color #04 mint green





round no.	stitch count
5 4 3 2 1	6 (-6 sts) 12 work even 12 (+6 sts) 6 (work into magic ring)

- = #01 off-white = #04 mint green cord waste yarn (or stuffing) Insert waste yarn (or stuffing), then insert approx. 0.5cm of cord into pompom. Finish pompom by threading yarn through all sts on last round & cinching shut. In this way, cord will be fixed to pompom.

