# Alpaca Natural Tunic

© Pierrot Yarns (Gosyo Co., Ltd.). Translation by Linda Lanz.



#### Materials

- Keito-Zakka Stores Alpaca Natural [100% baby alpaca; 133 yds/22m per 1.76 oz./50g skein]; color #86 non-black; 8 skeins [380g]
- 3.0mm (approx. US C or D) crochet hook or size necessary to achieve gauge

### Gauge

Gauge measured in a swatch 10cm/4" square.

- pattern stitch A: 25.5 sts and 11.5 rows
- pattern stitch B: 22.5 sts and 7 rows
- pattern stitch C: 16.5 sts and 5 rows

#### Finished measurements

- bust 88cm/34.65"
- cross back width 35cm/13.78"
- length 75.5cm/29.72"

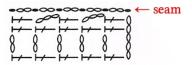
## **Crochet Tips**

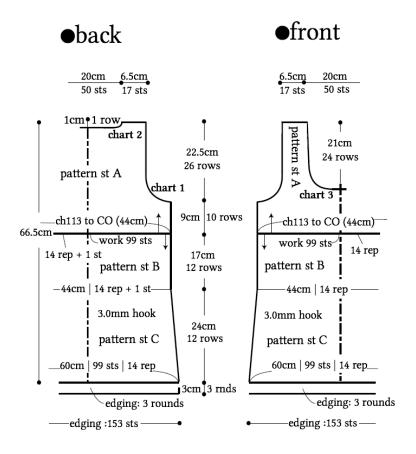
**Body**: ch113 to cast on. Working into bottom loops of chain, ch3 as turning post, then crochet in pattern stitch A from bustline toward shoulders. Working into chain at bustline, work in pattern stitch B and C from bustline toward hem, referring to schematics.

**Finishing**: Join shoulders with single crochet (US) seam, and join sides with slip/chain seam (see below). Working in the round, work 3 rounds of single crochet (US) around hem. Work edging around neckline and arms.

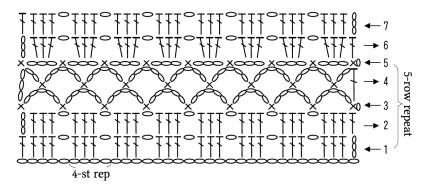
**Abbreviations**: ch = chain; CO = cast on; rep = repeat(s); rnd(s) = round(s)

Slip/chain seam: essentially a slip stitch seam with chain stitches interspersed between slip stitches. Sl st through one stitch in each layer. \*ch2, sl st in top of next row\*, continue from \* to \* until end. (*Note*: use ch2 only for dc. Use ch1 for hdc, ch2 for dc, ch3 for tr, and so on.)

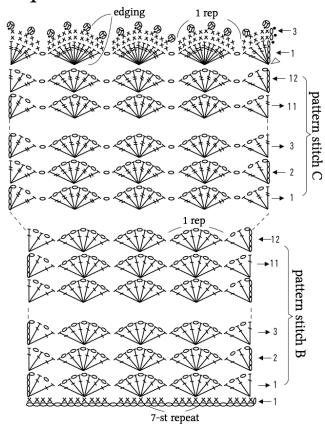


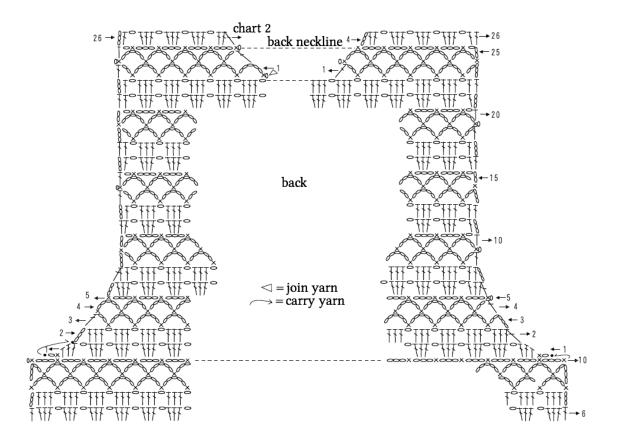


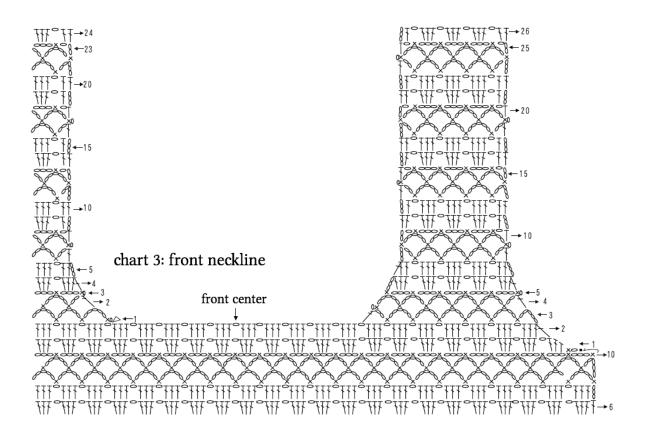
# •pattern stitch A



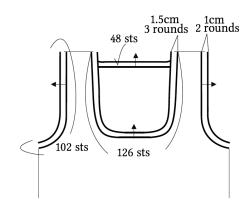
## •pattern stitch B, C







## •neckline, arm edging





※For neckline, 3 rounds; for arms, 2 rounds.