29-210-15 Striped Pullover

© Pierrot Yarns (Gosyo Co., Ltd.). Translation by Linda Lanz.



Materials

- Pierrot Yarns Cashmere Merino Fine [90% extra fine merino, 10% cashmere; 66 yds/60m per 0.71 oz./20g skein];
 - color #32 camel; 5 skeins [95g]
 - color #35 coffee brown; 5 skeins [95g]
- Pierrot Yarns Standard [66% rayon, 34% polyester; 481 yds/440m per 1.76 oz./50g cone]; color #5402 silver lamé; 1 cone [42g]
- 3.6mm (approx. US 4 or 5) knitting needles or sizes necessary to achieve gauge *both straight and double-pointed needles*
- 3.0mm (approx. US C or D) crochet hook or size necessary to achieve gauge
- hairpin (for optional corsage)

Gauge

Gauge is measured in a swatch 10cm/4" square.

• stockinette stitch: 20.5 sts and 36 rows

Finished measurements

- bust 90cm/35.43"
- cross back width 35cm/13.78"

- length 51cm/20.08"
- sleeve length 46cm/18.11"

Knitting Tips

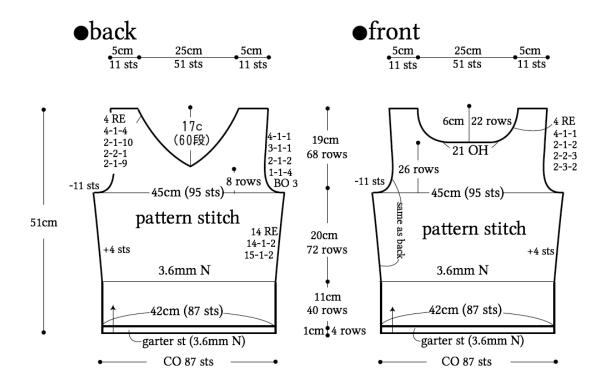
* When using Standard, use 2 strands of yarn held together. Refer to schematics for color sequences.

Body and sleeves: Cast on with long-tail cast-on method, then knit in garter stitch for 4 rows. Then knit pattern stitch (stripes). At back neck, place 1 stitch at center on hold, then work right and left sides separately.

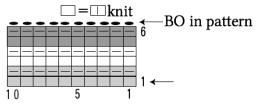
Finishing: Join shoulders with three-needle bind-off. Seam sides and sleeve undersides with mattress stitch. Work garter stitch in the round around neckline. Join sleeves to body with slip stitch.

Corsage: Create magic ring, ch2, and crochet according to chart. Attach to hairpin.

Abbreviations: CO = cast on; OH = on hold; N = needles; PU = pick up; RE = row(s) even



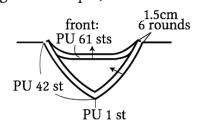




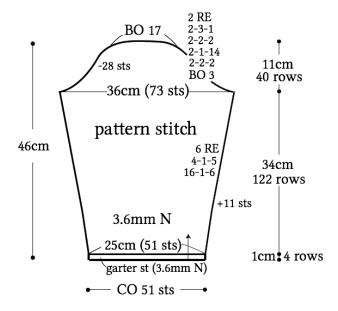
- 35 coffee brown
- 32 camel
- □ 5402 silver lamé
- *Use 2 strands of 5402 silver lamé.


•collar

garter st stripes, 3.6mm needles



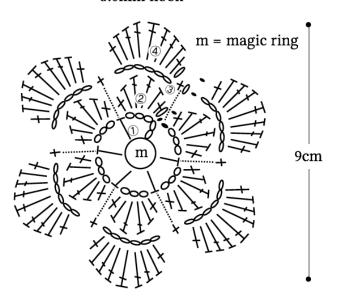
•sleeve





●corsage

3.0mm hook



** On round 3, work single crochet through front of round 2 and into hdc on round 1.