29-11 Chunky Cable Tanktop

© Pierrot Yarns (Gosyo Co., Ltd.). Translation by Linda Lanz.





Materials

- Pierrot Yarns Saratto UV [60% acrylic, 40% cotton; 79 yds / 72m per 1.06 oz. / 30g skein]; color #4 iris; 6 skeins [170g]
- 3.9mm (US 6) straight and circular knitting needles or size necessary to achieve gauge
- cable needle
- tapestry needle

Gauge

- stockinette stitch: 21 sts and 26 rows = 10cm/4" square
- pattern stitch: 16 sts = 7cm/2.8" and 26 rows = 10cm/4"

Finished measurements

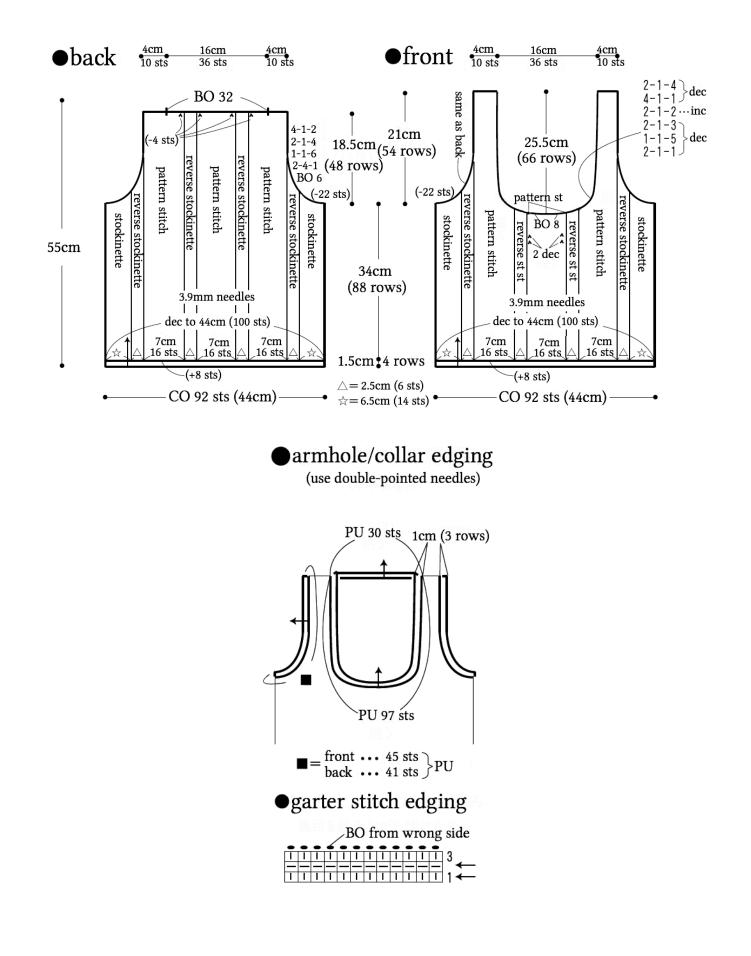
- bust 88cm/34.6"
- cross back width 26cm/10.2"
- length 55cm/21.7"

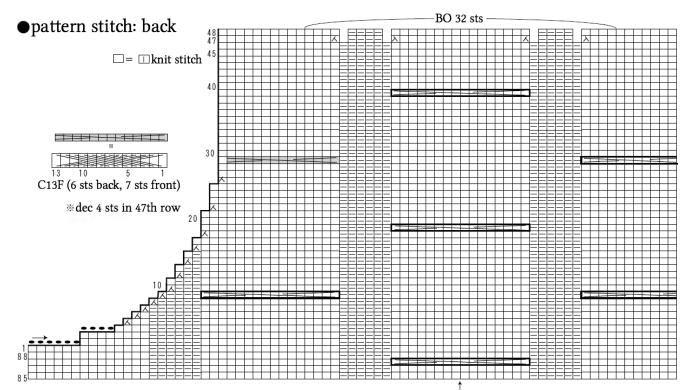
Knitting Tips

Body: Cast on and knit garter stitch. Use make 1 for increases. Knit in reverse stockinette stitch, stockinette stitch, and pattern stitch (cables).

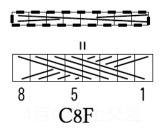
Finishing: Join shoulders with three-needle bind-off. Join sides with mattress stitch. Work garter stitch in the round at armholes and neckline. Bind off in pattern from the wrong side.

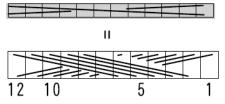
Abbreviations: BO = bind off; CO = cast on; RE = row(s) even; PU = pick up



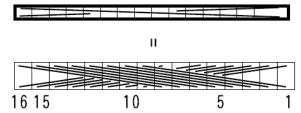


back center





C12F



C16F

